

Available online at www.sciencedirect.com



C. R. Biologies 331 (2008) 272-277



http://france.elsevier.com/direct/CRASS3/

# Plant biology and pathology / Biologie et pathologie végétales

# Growth and photosynthetic pigments responses of two varieties of *Catharanthus roseus* to triadime fon treatment

Cheruth Abdul Jaleel, Ragupathi Gopi, Rajaram Panneerselvam\*

Stress Physiology Lab, Department of Botany, Annamalai University, Annamalainagar 608 002, Tamil Nadu, India

Received 28 October 2007; accepted after revision 16 January 2008

Available online 4 March 2008

Presented by Michel Thellier

#### Abstract

Triadimefon, potential fungicide cum plant-growth retardant was used in this study to investigate its effect on the growth and the photosynthetic pigment contents of two varieties of *Catharanthus roseus* (L.) G. Don. The plants of both varieties were subjected to 15 mg  $l^{-1}$  triadimefon treatment by soil drenching 30, 45, 60, and 75 days after planting (DAP). Plants were uprooted on 90 DAP, and morphological parameters, like plant height, number of leaves, leaf area, root length and fresh and dry weights were determined. The photosynthetic pigments, like chlorophylls *a* and *b*, total chlorophyll, carotenoids, floral pigment, anthocyanin, were extracted and estimated. It was observed that plant height, number of leaves and leaf area were decreased and that root length, fresh and dry weights were increased under triadimefon treatment. The photosynthetic and floral pigments were increased under triadimefon treatment in both varieties. The results suggest that the application of this plant-growth retardant (triadimefon) has favourable effects on the reduction of plant height; it can thus be used for replacing manual hand pruning and for improving floral and vegetation colour in bedding plants like *C. roseus.* **To cite this article: C.A. Jaleel et al., C. R. Biologies 331 (2008).** © 2008 Académie des sciences. Published by Elsevier Masson SAS. All rights reserved.

Keywords: Catharanthus roseus; Chlorophyll; Carotenoid; Anthocyanin; Plant growth retardant; Triadimefon

# 1. Introduction

*Catharanthus roseus* (L.) G. Don. (Madagascar periwinkle) is one of the most important medicinal plant, and also an ornamental bedding plant belonging to the family Apocynaceae. Two varieties of *C. roseus* can be distinguished based on the flower colour, viz. the pink-flowered rosea and the white-flowered alba [1]. *C. roseus* plant got commercial importance due to the presence of medicinally important alkaloids, and also

\* Corresponding author.

owing to its ornamental value [2]. *Catharanthus roseus* is a perennial tropical plant belonging to the family Apocynaceae that produces more than 100 monoterpenoid indole alkaloids (MIAs), including two commercially important cytotoxic dimeric alkaloids used in cancer chemotherapy [3].

Triazole compounds are new synthetic plant growth regulators that act as antigibberellins and that are known to inhibit shoot growth in plants [4]. Triazoles have been called plant multiprotectants because of their ability to induce tolerance in plants toward environmental and chemical stresses [5]. Protection of plants from apparently unrelated stress by triazole is mediated by a reduction in free-radical damage and an increase

*E-mail addresses:* abdul79jaleel@rediffmail.com (C.A. Jaleel), suriyagopi@yahoo.co.in (R. Gopi).

<sup>1631-0691/\$ –</sup> see front matter © 2008 Académie des sciences. Published by Elsevier Masson SAS. All rights reserved. doi:10.1016/j.crvi.2008.01.004

in antioxidant potential [6,7]. Triazoles affect the isoprenoid pathway and alter the levels of certain plant hormones by inhibiting gibberellin synthesis, reducing ethylene evolution and increasing cytokinin levels [8]. Triazole-treated plants have a more efficient free-radical scavenging system, which enables them to detoxify active oxygen. We have reported previously some of the morphological and physiological changes associated with triazole treatment in various plants, including inhibition of plant growth, decreased internodal elongation, increased chlorophyll levels, enlarged chloroplasts, thicker leaf tissue, increased root-to-shoot ratio, increased antioxidant potentials, and enhancement in alkaloid production [9–13].

The plant-growth regulating properties of triazoles are mediated by their ability to alter the balance of important plant hormones, including gibberellic acid, ABA, and cytokinins. They also inhibit gibberellin and ergosterol biosynthesis in plants and fungi, respectively [6]. Triazole compounds induce a variety of morphological and biochemical responses in plants, like inhibited shoot elongation, stimulated root growth, increased cytokinin synthesis and a transient rise in ABA; they also confer protection against various environmental stresses. Triazole compounds inhibited gibberellin biosynthesis and reduced stolen length in potato by counteracting gibberellin action. Triadimefon has proved a plant-growth retardant in many of the previous works. Despite the relatively great number of reports on the medicinal aspects and stress effects on C. roseus [2,10,14–24], there are only few attempts to explain the role of the triazole compound named triadimefon in this plant. The growth-retarding properties of triadimefon are exploited in this work for reducing shoot elongation and for improving the vegetation colour and flower quality in C. roseus.

#### 2. Materials and methods

#### 2.1. Materials and cultivation methods

The seeds of both rosea and alba varieties were collected from the Department of Horticulture, Annamalai University, and the plants were raised in the Botanical Garden, Department of Botany, Annamalai University, Tamil Nadu. The triazole compound triadimefon ('BAYLETON-25 WP') was obtained from Bayer (India) Ltd., Mumbai. During the study, the average temperature was 32/26 °C and relative humidity (RH) varied between 60–75%. The seeds of the two varieties were sown separately in raised seedbeds by broadcasting method and covered with fine soil to ensure proper germination. The nursery beds were watered twice a day and weeded regularly in order to ensure healthy growth of the seedlings. The land was repeatedly ploughed and brought to fine tilth and divided into four plots prior to transplantation. Two plots for each variety were prepared; 40 plants per plot were planted for both varieties at a distance of  $30 \times 45$  cm, and irrigated immediately for better establishment. Subsequent irrigation was done two times a week to keep an optimum moisture level in the soil.

#### 2.2. Triadimefon treatment

In the preliminary experiments, 5, 10, 15 and  $20 \text{ mg} \text{l}^{-1}$  concentrations of triadimeton were used for treatment to determine the optimum value. Among the treatments, a triadimeton concentration of 15 mg  $l^{-1}$ decreased the plant height significantly, whereas higher concentrations slightly damaged growth and pigment content. With lower concentrations, there was no change in growth and pigment content. Hence, a triadimefon concentration of 15 mg  $l^{-1}$  was used to study the effect of this compound in C. roseus plants. One plot of each variety was subjected to triadimefon treatment, whereas another one was kept as control. Each plant was given triadime fon @ 15 mg  $l^{-1}$  by soil drenching. The treatment was given during 30, 45, 60, and 75 days. The plants were uprooted randomly on the 90th day after planting, then separated into root, stem, leaves, and flowers, and used for determining growth, and photosynthetic and floral pigments.

### 2.3. Growth parameters

The plant height was measured from the soil level to the tip of the shoot, and root length was measured from the point of first cotyledonary node to the tip of longest root. The total number of leaves that were fully developed was counted, and the total leaf area of the plants was measured using a LICOR Photo Electric Area Meter (model LI-3100, Lincoln, USA). After washing the plants with tap water, their fresh weight was determined by using an electronic balance. After taking fresh weight, the plants were dried at 60 °C in a hot-air oven for 24 h; their dry weight was then measured.

#### 2.4. Photosynthetic and floral pigments

Chlorophyll and carotenoid were extracted from the leaves and estimated by the method of Arnon [25]. The carotenoid content was estimated using the formula of Kirk and Allen [26]. Anthocyanin was extracted from



Plate 1. Variations in root growth in two varieties of Catharanthus roseus undergoing triadime fon treatment on the 90th day after sowing.

the flowers and estimated by the method of Beggs and Wellmann [27].

# 3. Results and discussion

#### 3.1. Growth parameters

Triadimefon treatment reduced plant height in both varieties of *C. roseus* (Fig. 1). Paclobutrazol treatments reduced the stem elongation and plant height in *C. roseus* [5]. The growth-retarding effect of triazole is caused by the inhibition of GA and might be the reason for decreased plant height, as observed by Jaleel et

al. in *Withania somnifera* [7]. Triazole treatments inhibited leaf growth in *C. roseus* plants, resulting in reduced number of leaves when compared to control, and also in decreased leaf area (Fig. 1). The number of leaves was reduced in paclobutrazol-treated *C. roseus* [5]. Paclobutrazol reduced the leaf area in *Vigna unguiculata* [28]. The inhibition of GA biosynthesis and the increased ABA content induced by triazole treatment could be the reason for the inhibition of leaf expansion in triazoletreated *C. roseus* plants.

Length of roots increased with triadimefon treatments when compared to control plants of both varieties (Plate 1). However, the roots of the rosea vari-

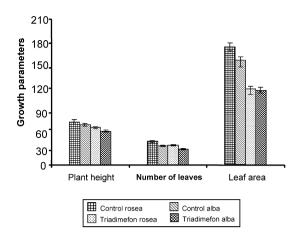


Fig. 1. Effect of triadime fon on the plant height (cm plant<sup>-1</sup>), number of leaves (number plant<sup>-1</sup>) and leaf area (cm<sup>2</sup> plant<sup>-1</sup>) of *C. roseus* on the 90th day after sowing. Values are  $\overline{X} \pm SD$  of seven replicates.

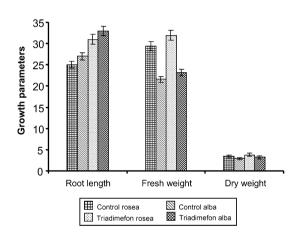


Fig. 2. Effect of triadimefon on the root length (cm plant<sup>-1</sup>), fresh weight (g plant<sup>-1</sup>) and dry weight (g plant<sup>-1</sup>) of *C. roseus* on the 90th day after sowing. Values are  $\overline{X} \pm SD$  of seven replicates.

ety were longer than those of alba. Triadimefon treatment increased largely root length in both varieties; it is paralleled to the increase in whole-plant fresh and dry weights in treated plants of *C. roseus* when compared to control (Fig. 2). Triazole-treated plants have exhibited thickened and fleshy roots with increased root diameter and weight in *Dioscorea* [4] and *Vigna unguiculata* [28]. This stimulation of root growth may be related to the increased partitioning of assimilates towards the roots due to decreased demand in the shoot [29]. It may also be due to the changes in growth regulators (i.e., inhibition of GA and increase of cytokinin and ABA) as observed by Fletcher and Hofstra [30].

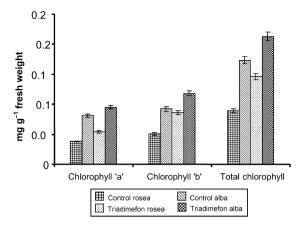


Fig. 3. Effect of triadime fon on the chlorophyll content (mg g<sup>-1</sup> fresh weight) of *C. roseus* on the 90th day after sowing. Values are  $\overline{X} \pm SD$  of seven replicates.

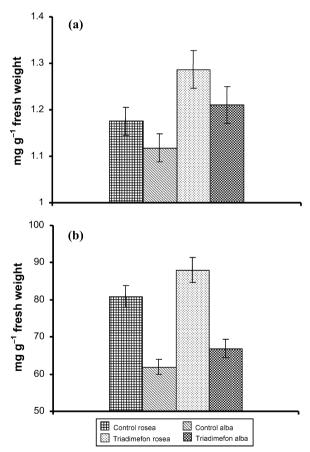


Fig. 4. Effect of triadime fon on the (**a**) carotenoid and (**b**) anthocyanin (mg g<sup>-1</sup> fresh weight) contents of *C. roseus* on the 90th day after sowing. Values are  $\overline{X} \pm SD$  of seven replicates.

# 3.2. Photosynthetic and floral pigments

Chlorophyll a and b, total chlorophyll (Fig. 3) and carotenoid (Fig. 4a) contents in leaves of both vari-

eties of *Catharanthus* increased with triadimefon treatments when compared to control plants. These results are in accordance with the previous reports in *Withania rosea* by Jaleel et al. Paclobutrazol treatment increased chlorophyll *a*, *b*, and carotenoid pigments in *C. roseus* [10]. Triazole compounds increase the level of cytokinin, which might stimulate chlorophyll biosynthesis [31]. Anthocyanin content of *Catharanthus* flowers slightly increased under triadimefon treatment, but there was a significant difference between the varieties (Fig. 4b). Increased anthocyanin with triazole treatment has been reported in *C. roseus* [10].

#### 4. Conclusions

The above results showed that triadimefon treatment enhanced pigment composition and reduced growth of aerial parts, but increased root growth.

From these results, it is proved that the application of triadimefon will enhance the qualities of flowers and also reduce the stem length, and thereby minimize the necessity of hand pruning in bedding plants.

### References

- C.A. Jaleel, R. Panneerselvam, Variations in the antioxidative and indole alkaloid status in different parts of two varieties of *Catharanthus roseus*, an important folk herb, Chin. J. Pharmacol. Toxicol. 21 (2007) 487–494.
- [2] C.A. Jaleel, R. Gopi, G.M. Alagulakshmanan, R. Panneerselvam, Triadimefon-induced changes in the antioxidant metabolism and ajmalicine production in *Catharanthus roseus* (L.) G. Don, Plant Sci. 171 (2006) 271–276.
- [3] C.A. Jaleel, R. Gopi, B. Sankar, P. Manivannan, A. Kishorekumar, R. Sridharan, R. Panneerselvam, Alterations in germination, seedling vigour, lipid peroxidation and proline metabolism in *Catharanthus roseus* seedlings under salt stress, South Afr. J. Bot. 73 (2007) 190–195.
- [4] C.A. Jaleel, A. Kishorekumar, P. Manivannan, B. Sankar, M. Gomathinayagam, R. Gopi, R. Somasundaram, R. Panneerselvam, Alterations in carbohydrate metabolism and enhancement in tuber production in white yam (*Dioscorea rotundata* Poir.) under triadimefon and hexaconazole applications, Plant Growth Regul. 53 (2007) 7–16.
- [5] C.A. Jaleel, R. Gopi, P. Manivannan, R. Panneerselvam, Responses of antioxidant defense system of *Catharanthus roseus* (L.) G. Don. to paclobutrazol treatment under salinity, Acta Physiol. Plant. 29 (2007) 205–209.
- [6] C.A. Jaleel, P. Manivannan, B. Sankar, A. Kishorekumar, R. Gopi, R. Somasundaram, R. Panneerselvam, Induction of drought stress tolerance by ketoconazole in *Catharanthus roseus* is mediated by enhanced antioxidant potentials and secondary metabolite accumulation, Colloids Surf. B: Biointerfaces 60 (2) (2007) 201–206.
- [7] C.A. Jaleel, G.M.A. Lakshmanan, M. Gomathinayagam, R. Panneerselvam, Triadimefon induced salt stress tolerance in *Withania somnifera* and its relationship to antioxidant defense system, South African J. Bot. 74 (2008) 126–132.

- [8] C.A. Jaleel, P. Manivannan, M. Gomathinayagam, R. Sridharan, R. Panneerselvam, Responses of antioxidant potentials in *Dioscorea rotundata* Poir. following paclobutrazol drenching, C. R. Biologies 330 (2007) 798–805.
- [9] C.A. Jaleel, R. Gopi, P. Manivannan, A. Kishorekumar, M. Gomathinayagam, R. Panneerselvam, Changes in biochemical constituents and induction of early sprouting by triadimefon treatment in white yam (*Dioscorea rotundata* Poir.) tubers during storage, J. Zhejiang Univ. Sci. B 8 (4) (2007) 283–288.
- [10] C.A. Jaleel, R. Gopi, P. Manivannan, A. Kishorekumar, B. Sankar, R. Panneerselvam, Paclobutrazol influences on vegetative growth and floral characteristics of *Catharanthus roseus* (L.) G. Don, Indian J. Appl. Pure Biol. 21 (2006) 369–372.
- [11] C.A. Jaleel, R. Gopi, R. Panneerselvam, Alterations in lipid peroxidation, electrolyte leakage, and proline metabolism in *Catharanthus roseus* under treatment with triadimefon, a systemic fungicide, C. R. Biologies 330 (2007) 905–912.
- [12] C.A. Jaleel, R. Gopi, P. Manivannan, M. Gomathinayagam, P.V. Murali, R. Panneerselvam, Soil applied propiconazole alleviates the impact of salinity on *Catharanthus roseus* by improving antioxidant status, Pestic. Biochem. Physiol. 90 (2008) 135–139.
- [13] C.A. Jaleel, R. Gopi, A. Kishorekumar, P. Manivannan, B. Sankar, R. Panneerselvam, Interactive effects of triadimefon and salt stress on antioxidative status and ajmalicine accumulation in *Catharanthus roseus*, Acta Physiol. Plant. (2007), doi:10.1007/s11738-007-0119-1.
- [14] C.A. Jaleel, P. Manivannan, B. Sankar, A. Kishorekumar, S. Sankari, R. Panneerselvam, Paclobutrazol enhances photosynthesis and ajmalicine production in *Catharanthus roseus*, Proc. Biochem. 42 (2007) 1566–1570.
- [15] C.A. Jaleel, R. Gopi, B. Sankar, M. Gomathinayagam, R. Panneerselvam, Differential responses in water use efficiency in two varieties of *Catharanthus roseus* under drought stress, C. R. Biologies 331 (2008) 42–47.
- [16] C.A. Jaleel, P. Manivannan, B. Sankar, A. Kishorekumar, R. Gopi, R. Somasundaram, R. Panneerselvam, Water-deficit stress mitigation by calcium chloride in *Catharanthus roseus*; effects on oxidative stress, proline metabolism and indole alkaloid accumulation, Colloids Surf. B: Biointerfaces 60 (2007) 110– 116.
- [17] C.A. Jaleel, R. Gopi, P. Manivannan, B. Sankar, A. Kishorekumar, R. Panneerselvam, Antioxidant potentials and ajmalicine accumulation in *Catharanthus roseus* after treatment with giberellic acid, Colloids Surf. B: Biointerfaces 60 (2) (2007) 195–200.
- [18] C.A. Jaleel, P. Manivannan, B. Sankar, A. Kishorekumar, R. Gopi, R. Somasundaram, R. Panneerselvam, *Pseudomonas fluorescens* enhances biomass yield and ajmalicine production in *Catharanthus roseus* under water-deficit stress, Colloids Surf. B: Biointerfaces 60 (2007) 7–11.
- [19] C.A. Jaleel, P. Manivannan, A. Kishorekumar, B. Sankar, R. Gopi, R. Somasundaram, R. Panneerselvam, Alterations in osmoregulation, antioxidant enzymes and indole alkaloid levels in *Catharanthus roseus* exposed to water deficit, Colloids Surf. B: Biointerfaces 59 (2007) 150–157.
- [20] C.A. Jaleel, B. Sankar, P.V. Murali, M. Gomathinayagam, G.M.A. Lakshmanan, R. Panneerselvam, Water-deficit stress effects on reactive oxygen metabolism in Catharanthus roseus; impacts on ajmalicine accumulation, Colloids Surf. B: Biointerfaces 62 (2008) 105–111.
- [21] C.A. Jaleel, R. Gopi, P. Manivannan, R. Panneerselvam, Antioxidative potentials as a protective mechanism in *Catharanthus*

roseus (L.) G. Don. plants under salinity stress, Turk. J. Bot. 31 (2007) 245–251.

- [22] C.A. Jaleel, P. Manivannan, A. Kishorekumar, B. Sankar, R. Panneerselvam, Calcium chloride effects on salinity induced oxidative stress, proline metabolism and indole alkaloid accumulation in *Catharanthus roseus*, C. R. Biologies 330 (9) (2007) 674–683.
- [23] C.A. Jaleel, P. Manivannan, G.M.A. Lakshmanan, M. Gomathinayagam, R. Panneerselvam, Alterations in morphological parameters and photosynthetic pigment responses of *Catharanthus roseus* under soil water deficits, Colloids Surf. B: Biointerfaces 61 (2008) 298–303.
- [24] C.A. Jaleel, R. Gopi, P. Manivannan, R. Sridharan, M. Gomathinayagam, R. Panneerselvam, Antioxidant potential and indole alkaloid profile variations with water deficits along different parts of two varieties of *Catharanthus roseus*, Colloids Surf. B: Biointerfaces (2007), doi:10.1016/j.colsurfb.2007.10.013.
- [25] D.I. Arnon, Copper enzymes in isolated chloroplasts polyphenol oxidase in *Beta vulgaris* L., Plant Physiol. 24 (1949) 1– 15.

- [26] J.T.O. Kirk, R.L. Allen, Dependence of chloroplast pigment synthesis on protein synthesis: Effect of acsidione, Biochem. Biophys. Res. Commun. 21 (1965) 530–532.
- [27] C.J. Beggs, E. Wellmann, Analysis of light controlled anthocyanin synthesis in coleoptiles of *Zea mays* L. The role of UV-B blue red and far red light, Photochem. Photobiol. 41 (1985) 401– 406.
- [28] P. Manivannan, C.A. Jaleel, A. Kishorekumar, B. Sankar, R. Somasundaram, R. Panneerselvam, Protection of *Vigna unguiculata* (L.) Walp. plants from salt stress by paclobutrazol, Colloids Surf. B: Biointerfaces 61 (2008) 315–318.
- [29] P.R.R. Symons, P.J. Hofman, B.N. Wolstenholme, Responses to paclobutrazol of potted 'Hass' avocado trees, Acta Hortic. 275 (1990) 193–198.
- [30] R.A. Fletcher, G. Hofstra, Improvement of uniconazole induced protection in wheat seedlings, J. Plant Growth Regul. 9 (1990) 207–212.
- [31] R.A. Fletcher, A. Gilley, T.D. Davis, N. Sankhla, Triazoles as plant growth regulators and stress protectants, Hortic. Rev. 24 (2000) 55–138.